

SCANPRO

UNN DEG DET VAKRESTE TAKLYSET

Det er ingen tivl om at det å la det naturlige dagslyset strømme inn i rommet skaper en stemning utenom det vanlige. Du får lett følelsen av å sitte utendørs. Og i Norge har vi behov for mye lys når de korte dagene setter inn.

Flere og flere velger å inkluderer løsninger som SkyRoof når de bygger nytt eller skal renovere og modernisere et bygg.



Hos oss i Scan Pro AS får du den hjelpen du trenger til å komme frem til rett løsning. Vi har egene fagfolk som er klare og kan uforpliktende tegne en løsning sammen med deg.













Quality finish

By keeping sight lines low and unobtrusive, Atlas ensures even won't over dominate a plot.

All aluminium exterior coloured profiles are quality finished with powder coat paint, which is guaranteed to last. Dual coloured roofs are also available as the exterior colour can be easily changed to achieve the exterior look you desire.

Low sight lines externally

From the outside, discreet design for rafter external caps and slimline ridge are a world apart from the chunky conventional T-bar caps and ridges used by competitors .







70% Ilean sight lines internally NO CHUNKY COVERS **SLIMMER** TAKE **A CLOSER** LOOK Sharp lines inside and low sight lines outside MORE SKY – LESS ROOF™. Whether you're inside looking up, or outside looking enviously in, an This roof puts any property in a class of its own. Step under an Atlas roof and prepare to be amazed. The glass panes simply seem to float in the sky. The clean, sharp lines with minimal intrusion are possible thanks to the super slim 40mm frame. Unless it's a Victorian style, there's even no need for a boss or hood.

UNRIVALLED AERIAL VIEWS

Using the benefits of slimline technology have combined good looks, outstanding strength and intelligent detailing, to create one of the finest looking products available for conservatory and orangery installations.

The versatility of the aluminium rafters and creative design solutions have removed the requirements for outdated bulky hood covers on lantern roofs and Edwardians.

KEY BENEFITS

- Minimalist modern design with ultra-low sight lines
- Ideal for orangeries and lantern roofs
- Clean low sight lines externally
- Choice of PVCu or aluminium external caps
- Bevelled or flat external caps to suit building design
- Available in all RAL colours

















MAXIMUM IMPACT MINIMAL INTRUSION

Unrivalled strength

Extra strong rafters mean the tie bars can be set higher, guaranteeing excellent headroom and no intrusion into the living area.

Even in large buildings the roof structure remains remarkably minimal, creating a sense of clear, free space under the eaves.

Increased roof strength means the design aesthetics and clear sight lines achievable using the slim profiles remains unmatched by any other manufacturer, creating a roof that can suit any dwelling.

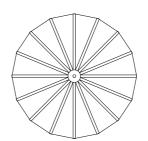


The innovative versatility of an This product allows you to design a stylish roof to fit perfectly with your home.

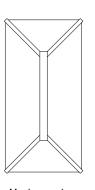
Talk to your retailer about the best option for your installation.

INNOVATION MEETS ARCHITECTURAL DESIGN





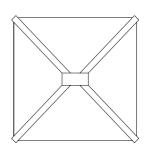




= 1500mm x 3000mm

Maximum size = 4800mm






REGULAR

Maximum size Contemporary Pyramid lantern as per line drawing above =2000mm x 2000mm. The Regular Pyramid lantern can go up to larger sizes with additional rafters.







Maximum size 1200mm x 2500mm and 1400mm x 2000mm







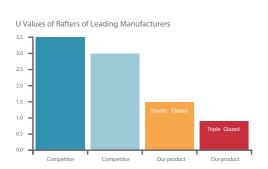
Talk to your retailer about larger sizes.




Overall U Value can be as low as 0.7 when triple glazed or 1.2 when double glazed.

double glazing, which reduces energy costs and keeps your conservatory warmer in winter.

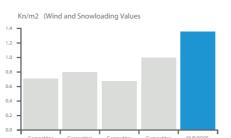
TWICE AS EFFICIENT





CHOOSE OUR PRODUCT AND BENEFIT FROM SUPREME STRENGTH:

- Ability to withstand 33% greater 'live loads' such as snow or wind than other roofs
- Larger span roofs are reinforced internally meaning no unsightly 'bolster bars'
- Peace of mind with the investment in a roof you can admire for many years




KEY BENEFITS

With thermal insulation performance that's twice as good as the competition, you can enjoy:

- Comfortable, year-round room use
- · Reduced risk of condensation
- Lower heating and air conditioning bills

17











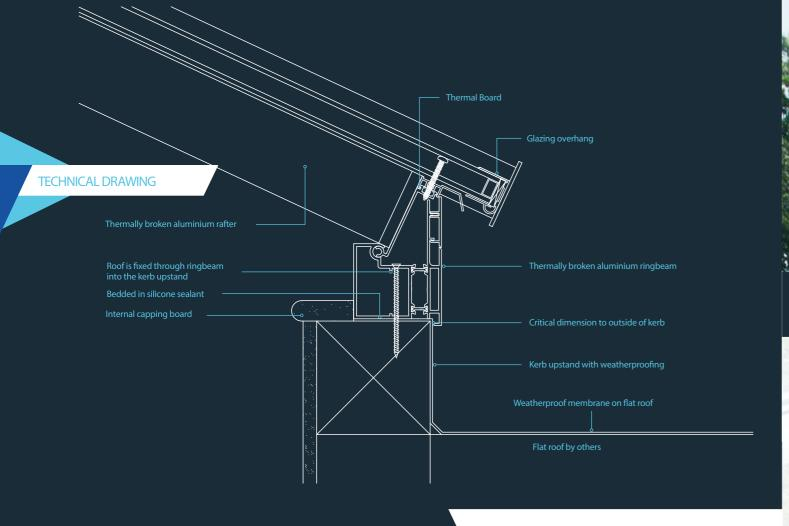
We can create anything you desire with the versatile roof.

The combination of good design and precision engineering means that These roofs can be fitted in almost every conceivable setting.









IT'S ALL IN THE DETAIL

ROOF VENTS

Designed to integrate.

Single bay roof vents have been designed to match the roof's slimline appearance and are ideally positioned for ventilation.

To retain thermal efficiency and reduce condensation, Atlas roof vents are made up of an aluminium outer frame and PVCu inner frame as standard. A fully aluminium roof vent is also available.

Double roof vents are more commonly seen on older traditional conservatories. The roof vent is capable of spanning up to 1600mm wide.

Choose either a manual or electronic opening roof vent.







Making your room an all-year-round living space

As standard, this roof glass will be specified to combine heat reflection and thermal insulation with reduced rainfall and traffic noise.

Low-E and Solar control combination coating, with an argon filled cavity, controls the amount of visible light, UV and heat that passes through the glazed unit. Destructive UV rays are reduced by up to 94%, thus offering protection for furniture and fabrics from sun damage.

With self-cleaning technology as standard, your glass will require less maintenance.

Solar control glass

This intelligent glass reflects over 60% of the sun's solar energy, so your new conservatory won't become unbearably hot in summer. Solar glare is reduced too, creating a beautifully ambient environment.

A combination of low emissivity inner glass and argon gas filling means the Atlas solar control glass gives twice the insulation of ordinary double glazing, which reduces energy costs and keeps your conservatory warmer in winter.

Available in neutral, blue and green.

Self-cleaning glass You'll appreciate the special self-clean coating with a microscopic film which helps daylight and rainwater break-down and wash away dirt and grime.

The self-cleaning technology uses both rain and UV light from the sun to efficiently combat dirt and grime that accumulates on the outside of the window. Therefore resulting in the need for manual cleaning being significantly reduced, providing the ideal solution to cleaning those hard to reach or dangerous areas, leaving you with more time to relax and enjoy your conservatory.

Celsius Elite

The ultimate in performance glass.

Celsius Elite brings the best performance glazing you can get for your roof. With its blue tint and premium abilities, Celsius Elite is our ultimate performance glazing.

Technical Specification

High technology solutions for today's roofs.

All our roof double glazed units incorporate toughened safety glass and are manufactured to the highest European Standards, accredited to BS EN 1279 parts 2 & 3 and BS EN 12150.

	Celsius Elite Glass	Triple Glazing	Double Glazing
U Value	0.9	0.6	1.2
Solar Factor	22%	34%	39%
Visible Light Transmission	34%	46%	52%
Heat Reflection	78%	66%	61%
UV Protection	94%	92%	88%
Easy Clean Coating	Inc	Inc	Inc
Cavity Fill	Argon	Argon	Argon
Blue Tint	Inc	Inc	Inc

Additional glass options are available on request eg acoustic glass and privacy glass





Minimal Sightlines

The minimalistic contemporary external design with flush glazing gives a sleek, modern appearance and is a stunning addition to any home extension.



Thermal performance is at the forefront of homeowners minds. With an unrivalled double glazing overall U Value (roof and glass) of 1.3 w/m2k the Flat Rooflight outperforms many of its rivals.

Maximum Light

The unique aluminium external and internal capping and bespoke structural PVCu internal core make the Flat Rooflight the ultimate glazed flat rooflight.

Sitting flush with the internal plaster line, the fixed flat rooflight appears frameless from the interior of the home, creating the illusion of an open roof space.

CONSERVATORIES

Less is more

An ultra slim frame, minimalist internal design and superb thermal performance, making Atlas an unrivalled choice for all homes.

Manufactured to your exact specifications the conservatory roof will change the way you look at conservatory roofs.









Unlike traditional conservatory roofs which can be cluttered by low hanging bars, oversized ridges and obtrusive ridge ends, and poor thermal efficiency, the Atlas roof benefits from a 70% slimmer ridge with the hidden or subtle bars – more glass, less roof and unrivalled thermal efficiency.

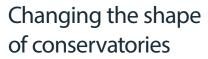
Your retailer will have the knowledge and expertise to help you decide which style and specification will suit your home and budget.

By offering MORE SKY – LESS ROOF™ with a thinner, lighter, and stronger structure, the Atlas roof is a fantastic solution for upgrading your conservatory.



25





A lean-to is an ideal alternative to a traditional conservatory and adds a sleek and modern design to any home.















A MODERN
TAKE ON THE
CONSERVATORY

"



Perfect for creating additional space, the single sloped Atlas lean-to can be any width and can project into your garden for up to about four metres. This can be installed just about anywhere.

It is the perfect style for bi-fold doors so you can dramatically open up your home to your garden. The variable roof pitch gives you a huge choice of looks, from fitting it under the first floor window ledges or right up to the eaves. Clean lines and minimal fuss.

VERANDAS

Outdoor Lifestyle & Luxury

Add a whole new living space that transforms the outside of your property and, combined with bi-folding or sliding doors, extends your living space into your garden area with a stylish veranda.













This versatile covered space allows you to enjoy the outdoors all year round, bringing al fresco living to your lifestyle and adding value to your home

- A flexible outdoor living space
- A permanent cover for your patio area
- Perfect for al fresco dining and entertaining
- Custom built to your specification





THE NEXT GENERATION OF ORANGERY LIVING

The Skyroom cleverly bridges the gap between a conservatory and a high-end orangery and is at the height of innovative contemporary design.

The look of an orangery with no imitation features to detract from its good looks and its slimline roof allows you to see MORE SKY – LESS ROOF™.



Óur experienced engineers have cleverly created a roof which acts as a traditional conservatory but looks like an opulent orangery.

An orangery has a number of features which make it more luxurious than a traditional conservatory. The secret to the Skyroom's realistic internal appearance is the solid internal pelmet which instantly changes the look of the room, and with spotlights added you can create the perfect evening lighting. Second to this is the appearance of the roof sitting on the pelmet (much like a lantern roof on an orangery).

The accurate orangery features make the Skyroom the ultimate choice in modern living. Its 300mm high aluminium contemporary fascia gives the Skyroom the realistic appearance of a contemporary ultra slim line orangery lantern both inside and out.

With no unsightly low rod bars or bulky joint covers cluttering the roof, the Skyroom guarantees excellent headroom and no intrusion into the room.

Thanks to our signature 70% slimmer ridge and 30% slimmer rafter, the Skyroom blends design aesthetics, outstanding strength and unrivalled thermal performance

– all under one orangery style roof.

The Skyroom is a unique product and nothing else on the market looks quite like it.









COMBINING
LUXURIOUS
STYLE AND
UNIQUE MODERN
AESTHETICS WITH
SUPERIOR AERIAL
VIEWS.









Vi designer og tegner sammen med deg

Kontakt oss

Telefon: 33 33 10 10

E-post: post@scan-pro.no

www.scan-pro.no

Besøk vårt showrom:

Nordbyen Interiørsenter Scan Pro Ide & Design AS vis a vis Norbyen kjøpesenter Yttersøveien 12 3274 Larvik

Åpningstider:

Mandag - onsdag 10.00-17.00 Torsdag 10.00-18.00 Fredag 10.00-17.00 Lørdag 10.00-15.00

